

TI-P706-01 CTLS Issue 4

SP7-10, SP7-11 and SP7-12 **Smart Positioners**

Description

The SP7-1* smart positioner can control any valve that is actuated by a linear or rotary pneumatic actuator that conforms with NAMUR. It guarantees an exact proportionality between the stroke of the valve and the value of the electrical input signal (mA) into the positioner.

The SP7-1* has a cast aluminium housing that is also treated for outdoor installation. The unit can be mounted onto pneumatic actuators either rotary -57 to 57° or linear -28 to 28°.

The positioner can be supplied without a mounting kit or with a kit for rotary or linear actuators, the type must be specified when ordering.

The positioner can be supplied without a pressure gauge block or with a pressure gauge block, the type must be specified when orderina.

The positioner is supplied for a control signal in mA and for an air supply pressure from 1.4 to 6 bar.

The SP7-1* positioner can also be used to reverse the action of the control signal.

The positioner has a local communication interface (LCI) as standard in the SP7-10. Additionally, a 'HART® communication' option for communication via the 20 mA signal is available. Both communications are based on the HART® Protocol. Alternatively, HART®5 or HART®7 are available.

Other available options are the SP7-11 with a PROFIBUS PA module or the SP7-12 with FOUNDATION Fieldbus module. In addition to its input for the analog position set point, the positioner is equipped with a digital input which can be used to activate control system functions in the device. A digital output allows you to output collective messages (alarms/faults).

Note: Throughout the document SP7-1* is written where the information is relevant to all versions; the SP7-10, SP7-11 and SP7-12. Where the information is specific it will be referenced as the version appropriate.

Air supply

The SP7-10 positioner must be provided with a high quality air supply to ISO 8573-1:2010 Class 3:3:3

Applications

The SP7-1* can be used with any actuator that conforms to NAMUR, this includes all of the following Spirax Sarco pneumatic actuators:

PN1600 series

PNS3000 and PNS4000 series

PN9000 series

TN2000 series



ATEX rating Intrinsically safe

II 2 G Ex ib IIC T6, T4...T1 Gb

Materials

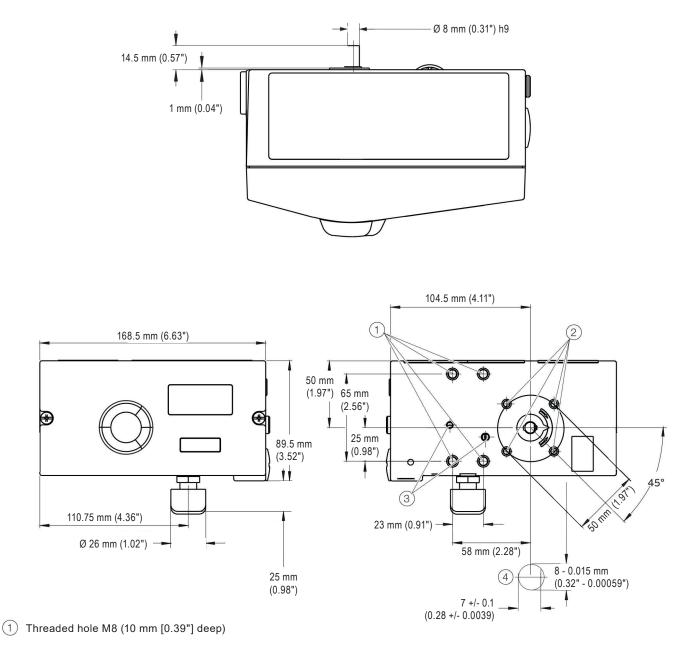
Part	Material	Finish				
Case and cover	Die cast aluminium	Case - Anti-corrosive paint, Black				
	Die cast aluminium	Cover - Anti-corrosive paint to RAL9016				
Mouting kits	Stainless steel	-				
Follower pin cone	Nylon	-				



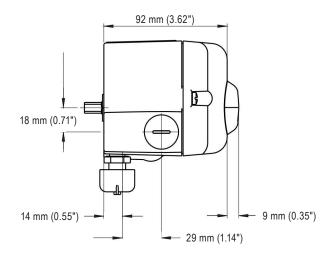
Technical data

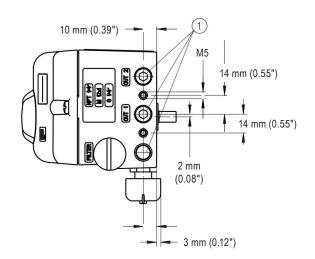
Input signal	4-20 mA (split range minimum amplitude 8 mA) or PROFIBUS PA or FOUNDATION Fieldbus
Impedance	Max 485 +/- 15 Ω (for 4-20mA input signal only)
Air supply	1.4 to 6.0 bar
Air quality	ISO 8573-1:2010 Class 3:3:3
Output pressure	0 to 100% supply pressure
Actuator stroke	20 mm to 150 mm or 55 ° to 90 °
Action	Single acting/fail vent/Double acting
Operating temperature	-40 to 85 °C
Air connections	1⁄4" NPT female
Deviation	≤ 0.5 %
Tolerance band	0.3 to 10 %, adjustable
Configurable dead zone	0.1 to 10 %, adjustable for 4-20 mA, HART and PROFIBUS PA, 0.1 to 5 % for FOUNDATION Fieldbus
Resolution (AD-conversion)	> 16,000 steps
Sampling frequency	20 ms (for 4-20 mA, HART and PROFIBUS PA only)
Ambient temperature effect	≤ 0.5 % per 10 K
Reference temperature	20 °C
Influence of vibration	≤ 1 % to 10 g and 80 Hz
Degree of protection	IP65
	Linear mounting kit - 0.78 kg
Weight	Rotary mounting kit - 0.4 kg
	Positioner (without mounting kits or gauge blocks) - 1.7 kg
	SP7-10 - 4-20 mA or 4-20 mA with HART
Basic positioner options	SP7-11 - Profibus PA
	SP7-12 - Foundation fieldbus

Dimensions (approximate) in mm (and inches)

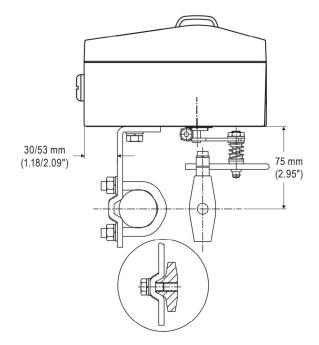


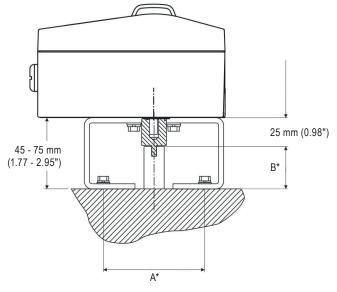
- (2) Threaded hole M6 (8 mm deep [0.31"])
- (3) Threaded hole M5 x 0.5 (air outputs for direct mount)
- (4) Sensor shaft (shown larger than scale)





1 Pneumatic connections, NPT ¼ in-18





* Dimensions A and B depend on the rotary actuator

Rotary positioner mounting kits

Actuator mounting dimensions	Spirax kit nomenclature
80/20 mm	AKR13
80/30 mm	AKR14
130/30 mm	AKR15
130/50 mm	AKR16

For BVA actuators the AKR14 mounting kit is required.

Positioner options for SP7-10 - 4-20 mA or 4-20mA with HART

		Case made of aluminium, varnished, for mounting to linear actuators acc. DIN/IEC 534/NAMUR or to rotary actuators acc. VDI/VDE 3845	10		
	Case/Mounting	Case made of aluminium, varnished, with mechanical position indicator, for mounting to linear actuators acc. DIN/IEC 534/NAMUR or to rotary actuators acc. VDI/VDE 3845	20		
		Remote sensor control unit (Note 1)	70		
	Input/Communication	Input 4 20 mA, two-wire, with connector plug for LKS adapter	1		
	Port	Input 4 20 mA, two-wire, with connector plug for LKS adapter and FSK module for HART communication	2		
		Without	0		
	Explosion Protection	ATEX II 2 G Ex ib IIC T6, T4T1 Gb			
		IECEx Ex ib IIC T6, T4T1 Gb			
		Single acting, fail safe	1		
	Output/Safe Position (in case of an electrical power failure)	Single acting, fail freeze			
		Double acting, fail safe (Note 2)	4		
		Double acting, fail freeze (Note 2)	5		
Standard		Cable: Thread ½-14 NPT, air pipe: Thread ¼-18 NPT			
	Connections	Cable: Thread M20 x 1.5, air pipe: Thread ¼-18 NPT	5		
		Without	0		
	Option Modules for	Plug-in module for analog position feedback, signal range 4 20 mA, two-wire	1		
	Analog or Digital Position Feedback	Plug-in module for digital position feedback	3		
		Plug-in module for analog position feedback, signal range 4 20 mA, two-wire, and digital position feedback	5		
		Without	00		
	Optional Mechanical Kit for Digital Position Feedback	Mechanical kit for digital position feedback with proximity switches SJ2-SN (NC or logical 1) (Note 3)	10		
	reeuback	Mechanical kit for digital position feedback with 24 V AC/DC microswitches (change-over contacts) (Note 4)	50		
		Standard	1		
	Design	Higher Stiffness + Lower Air Capacity	н		
	(Varnish/Coding)	Protection Class IP 66/NEMA 4X	Р		
		Increased Corrosion Protection incl. Protection Class IP66	S		

Positioner options continued on next page

Positioner options for SP7-10 - 4-20 mA or 4-20mA with HART (continued)

	Device Identification	Stainless steel 18.5 x 65 mm (0.73 x 2.56") (Note 7)	MK1
	Label	Sticker 11 x 25 mm (0.43 x 0.98")	МКЗ
Pemote		Basic unit (Note 8)	RS
	Remote Sensor	Basic unit with position indicator (Note 8)	RD
Optional	Remote Sensor Temperature Range	Extended ambient temperature range -40 100 °C (-40 212 °F) (Note 8)	RT
	Remote Sensor Vibration Resistance	Advanced vibration range 2 g @ 300 Hz (Note 8)	RV
	Remote Sensor Protection Class	Protection class IP 67 (Note 8)	RP
		5 m cable enclosed (Note 8)	R5
	Remote Sensor Cable	10 m cable enclosed (Note 8)	R6

SP7-10 Note 1: With standard characteristic curve, if delivered without remote sensor

Note 2: Not for for integral mounting


Note 3: Only for model with mechanical position indicator

Note 4: Not for explosion protected version and only for model with mechanical position indicator

Note 5: Details on request

Note 7: Plain text, max. 16 letters

Note 8: Only with remote sensor control unit



Positioner options for SP7-11 - PROFIBUS PA

Priorial	Label	Sticker 11 x 25 mm (0.43 x 0.98")	МК
ptional	Device Identification	Stainless steel 18.5 x 65 mm (0.73 x 2.56") (Note: 4)	MK
		Increased Corrosion Protection incl. Protection Class IP66	S
	Design (Varnish/Coding)	Higher Stiffness + Lower Air Capacity	н
		Standard	1
	Feedback	Mechanical kit for digital position feedback with 24 V AC/DC microswitches (change-over contacts) (Note: 2)	50
	Optional Mechanical Kit for Digital Position	Mechanical kit for digital position feedback with proximity switches SJ2-SN (NC or logical 1) (Note: 1)	10
		Without	00
	Option Module for Shutdown Function	Without	0
	connections	Cable: Thread M20 x 1.5, air pipe: Thread ¼-18 NPT	5
	Connections	Cable: Thread 1/2-14 NPT, air pipe: Thread 1/4-18 NPT	2
Standard		Double acting, fail freeze	5
	electrical power failure)	Double acting, fail safe	4
	Output/Safe Position (in case of an	Single acting, fail freeze	2
		Single acting, fail safe	1
		IECEx Ex ib IIC T6, T4T1 Gb	N
	Explosion Protection	ATEX II 2 G Ex ib IIC T6, T4T1 Gb	3
		Without	C
	Input/Communication Port	PROFIBUS PA	3
	Case/Mounting	Case made of aluminium, varnished, with mechanical position indicator, for mounting to linear actuators acc. DIN/IEC 534/NAMUR or to rotary actuators acc. VDI/VDE 3845	2
	Coord Mounding	Case made of aluminium, varnished, for mounting to linear actuators acc. DIN/IEC 534/NAMUR or to rotary actuators acc. VDI/VDE 3845	1

SP7-11 Note 1: Only for model with mechanical position indicator Note 2: Not for explosion protected version and only for model with mechanical position indicator Note 3: (Details on request) Note 4: Plain text, max. 16 letters

Ordering Code Example:	SP7-11] -	20	1]	0	1	5	0	00	1	

Positioner options for SP7-12- FOUNDATION Fieldbus

	Case/Mounting	Case made of aluminium, varnished, for mounting to linear actuators acc. DIN/IEC 534/NAMUR or to rotary actuators acc. VDI/VDE 3845	10		
	Case/Mounting	Case made of aluminium, varnished, with mechanical position indicator, for mounting to linear actuators acc. DIN/IEC 534/NAMUR or to rotary actuators acc. VDI/VDE 3845	20		
	Input/Communication Port	FOUNDATION Fieldbus	4		
		Without	0		
	Explosion Protection	ATEX II 2 G Ex ib IIC T6, T4T1 Gb	3		
		IECEx Ex ib IIC T6, T4T1 Gb			
Standard		Single acting, fail safe			
	Output/Safe Position	Single acting, fail freeze	2		
	(in case of an electrical power failure)	Double acting, fail safe	4		
		Double acting, fail freeze	5		
	Connections	Cable: Thread ½-14 NPT, air pipe: Thread ¼-18 NPT	2		
	Connections	Cable: Thread M20 x 1.5, air pipe: Thread ¼-18 NPT	5		
	Option Module for Shutdown Function	Without	0		
		Without	00		
	Optional Mechanical Kit for Digital Position	Mechanical kit for digital position feedback with proximity switches SJ2-SN (NC or logical 1) (Note: 1)	10		
	Feedback	Mechanical kit for digital position feedback with 24 V AC/DC microswitches (change-over contacts) (Note: 2)			
		Standard	1		
	Design (Varnish/ Coding)	Higher Stiffness + Lower Air Capacity	н		
		Increased Corrosion Protection incl. Protection Class IP66	S		
	CCC Certification	3CC for Ex i & CCC for Ex d	ccc		
Ontional	Device Identification	Stainless steel 18.5 x 65 mm (0.73 x 2.56") (Note: 4)			
Optional	Label	Sticker 11 x 25 mm (0.43 x 0.98")	МКЗ		

SP7-12

Note 1: Only for model with mechanical position indicator Note 2: Not for explosion protected version and only for model with mechanical position indicator Note 3: (Details on request) Note 4: Plain text, max. 16 letters

5

0

00

1

Ordering Code Example:	SP7-12	-	20		1		0		1
------------------------	--------	---	----	--	---	--	---	--	---

Safety information, installation and maintenance

Full details are contained in the SP7-1* digital positioner Installation and Maintenance Instructions.

Mounting/linkage kit : Positioner mounting kits will be supplied for central mounting as standard.

Actuator Model	Valve Models	Valve Sizes	Spirax kit Nomenclature		
PN9100		DN15 to DN50	AKL10		
PN9200		DN15 to DN100	AKL10		
PN9300	 Spira-trol two port and QL three port 	DN15 to DN100	AKL10		
PN9400		DN125 to DN300	AKL17		
TN2150		DN15 to DN100	AKL10		
1112150	 Spira-trol two port and QL three port	DN125 to DN300	AKL17		
TN2300	Spira-tion two port and QL times port	DN125 to DN300	AKL17		
		DN125 to DN300	AKL17		
FN2400		DN125 to DN300	AKL17		
	Spira-trol two port and QL three port	DN125 to DN300	AKL17		
TN2270		DN125 to DN300	AKL17		
PN3000 Sprg Ext	LE, LEA and Steri-trol	DN15 to DN100	AKL10		
PN4000 Sprg Ret		DN15 to DN100	AKL10		
PN5000 PN6000	KE, KEA, LE and LEA	DN15 to DN100	AKL10 +UBC		
		DN13 to DN100	AKL10 + UBC		
PN5000	QL three port		AKL11 + UBC		
PN6000		DN125 to DN200	AKL11 + UBC		
PN1600		DN65 to DN100	AKL11		
PN1600	- 'C' series	DN125 to DN200	AKL11		
PN1600	Spira-trol	DN125 to DN300	AKL11		

Gauge blocks

		Spirax Nomenclature	Weight
6 bar/87 psi	Single acting	GBS6A	0.28 kg
NPT ¼"	Double acting	GBD6A	0.32 kg
0.6 MPa/87 psi	Single acting	GBS06A	0.28 kg
NPT 1/4"	Double acting	GBD06A	0.32 kg

How to order

Example: 1 off Spirax Sarco SP7-10-2010150001 Smart positioner with AKL10 mounting kit and GBS6A gauge block.. **Caution:** The SP7-1* positioner must have a high quality air supply to ISO 8573-1:2010 Class 3:3:3.