spirax sarco

TI-P068-19 CMGT Issue 11

TD62LM and TD62M

Thermodynamic Steam Traps with Replaceable Seats EN Body (Flanged connections)

Description

The TD62LM and TD62M are maintainable high pressure thermodynamic steam traps with integral strainer and a replaceable seat to ease maintenance. They have been specifically designed for mains drainage applications up to 62 bar g.

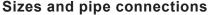
The TD62LM is specifically designed for relatively small condensate loads on superheat and mains drainage applications. An insulating cover is fitted as standard to prevent the trap being unduly influenced by excessive heat loss when subjected to low ambient temperatures, wind or rain. Body and cover castings are produced by a TÜV approved foundry.

Standards

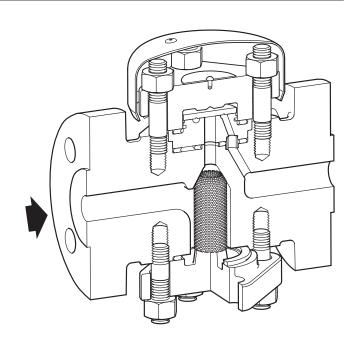
This product fully complies with the requirements of the EU Pressure Equipment Directive/UK Pressure Equipment (Safety) Regulations.

Certification

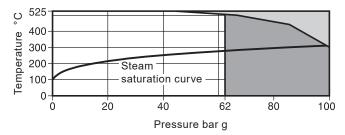
This product is available with certification to EN 10204 3.1. Note: All certification/inspection requirements must be stated at the time of order placement.

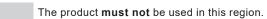


DN15, DN20 and DN25. Standard flange EN 1092 PN100.



Pressure/temperature limits

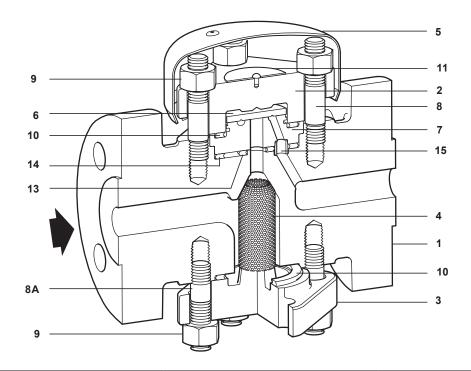




The product should not be used in this region or beyond its operating range as damage to the internals may occur.

Body d	esign conditions	S		PN100		
РМА	Maximum allowable pressure			98.1 bar g @ 300 °C		
ТМА	Maximum allowable temperature			525 °C @ 42.7 bar g		
Minimu	ım allowable ten	nperature		-10 °C		
PMO	Maximum operating pressure for steam service			62 bar g @ 482 °C		
ТМО	Maximum operating temperature 525 °C @ 42.7 bar g			525 °C @ 42.7 bar g		
Minimum operating temperature 0 °C						
DMOD	Maximum	TD62LM	50%	50% of upstream pressure		
PMOB	operating backpressure	TD62M	80%	6 of upstream pressure		
Minimum operating pressure		TD62LM		8 bar g		
		TD62M		1.4 bar g		
Designed for a maximum cold hydraulic test pressure of : 150 bar g						

Materials



No	Part	Material				
1	Body	Steel	EN 10213-2 G17 CrMo5-5+QT			
2	Top cover	Steel	EN 10213-2 G17 CrMo5-5+QT			
3	Bottom cover	Steel	EN 10213-2 G17 CrMo5-5+QT			
4	Strainer screen	Stainless steel 100 mesh	316L			
5	Insulating cover	Aluminium				
6	Disc	Chromium steel				
7 *	Seat	Chromium steel				
8	Cover studs (top)	Steel	DIN 10269 21 CrMoV 5 7			
8A	Cover studs (bottom)	Steel	DIN 10269 21 CrMoV 5 7			
9	Cover nuts	Steel	DIN 10269 25 CrMo 4			
10	Cover gaskets Spirally wound stainless steel with exfoliated graphite filler					
11	Name-plate	Stainless steel	Stainless steel			
13	Inner seat gasket	Spirally wound stainless steel with e	Spirally wound stainless steel with exfoliated graphite filler			
14	Outer seat gasket	Spirally wound stainless steel with ea	Spirally wound stainless steel with exfoliated graphite filler			
15	* Ferrule	Stainless steel	Stainless steel			
_						

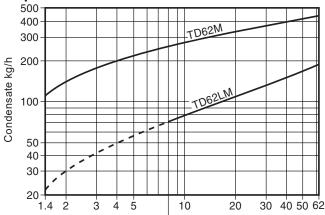
^{*} Note: Item 15 (ferrule) is pressed into item 7 (seat).

Dimensions/weights (approximate) in mm and kg

Size	Α	В	С	D	E	F	Weight
DN15	87	150	92	72	40	30	8.5
DN20	87	150	92	72	40	30	8.5
DN25	87	160	92	72	40	30	9.1

Withdrawal distance Withdrawal distance

Capacities



Minimum operating pressure 8 bar for the TD62LM

Differential pressure bar (x 100 = kPa)

Safety information, installation and maintenance

For full details see the Installation and Maintenance Instructions (IM-P068-58) supplied with the product.

Installation note:

Preferably install in horizontal pipelines with the insulating cover uppermost although it can be fitted in other positions. After 24 hours in service the cover nuts should be checked for tightness.

Disposa

The product is recyclable no ecological hazard is anitcipated with the disposal of this product, providing due care is taken.

How to order

Example: 1 off Spirax Sarco DN20 TD62LM thermodynamic steam trap with EN steel body having an integral strainer replaceable seat and flanged PN100 connections suitable for steam main drainage. An aluminium insulating cover shall be fitted as standard.

Spare parts

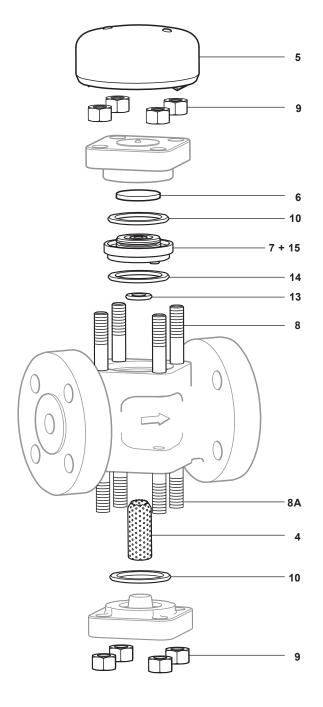
The spare parts available are shown in solid outline. Parts shown in a grey line are not supplied as spares.

Available spares

Insulating cover	5
Set of cover studs and nuts (set of 8)	8, 8A, 9
Seat and disc assembly	6, 7, 10, 13, 14, 15
Strainer screen 100 mesh	4
Set of gaskets (packet of 3 sets)	10, 13, 14
Cover gasket (3 off)	10

How to order spares

Always order spares by using the description given in the column headed 'Available spares' and state the size and type of trap. **Example:** 1 - Strainer screen for a Spirax Sarco DN25 TD62LM thermodynamic steam trap (EN body).



Recommended tightening torques

Item	or mm	N m
8 and 8A	M10 x 1.5	20 - 25
9	17 A/F	45 - 50