# spirax Sarco TD42S3

TI-P068-23

ST Issue 8

# Thermodynamic Steam Trap for Low Ambient Temperature Service

# **Description**

The TD42S3 is a thermodynamic steam trap with forged steel body and socket weld ends, specifically designed for use in low ambient temperatures down to -48°C.

A full range of lower capacity traps (½" - 1") designated TD42S2LC are available for applications such as mains drainage or tracing.

### **Standards**

This product fully complies with the requirements of the European Pressure Equipment Directive 97/23 / EC.

### Certification

This product is available with certification to EN 10204 3.1. **Note:** All certification/inspection requirements must be stated at the time of order placement.

# Sizes and pipe connections

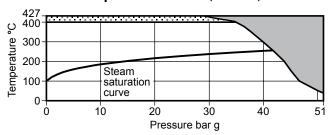
½"LC, ½"LC, 1"LC, ½", ¾" and 1" socket weld ends to ASME B 16.11 Schedule 80 / BS 3799 Class 3000 lb.

# **Optional extras**

Insulating cover: To prevent the trap being unduly influenced by excessive heat loss such as when subjected to low outside temperatures, wind, rain etc.

**Integral blowdown valve:** A BDV1 or BDV2 can be fitted to the strainer cap (manufactured in 316L), alternatively the strainer cap can be drilled, tapped and plugged 3/8" BSP or NPT.

# Pressure/temperature limits (ISO 6552)

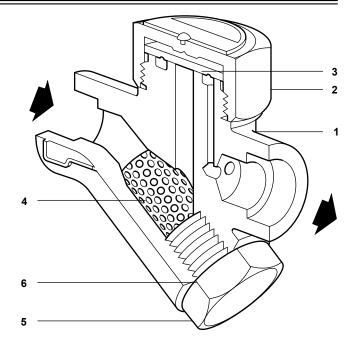


The product **must not** be used in this region.

The product should not be used in this region.

**Note:** Upon prolonged exposure to temperatures above 425°C, the carbide phase of steel may be converted to graphite. Permissible but not recommended for prolonged use above 425°C.

Body d	lesign conditions	ASME 300				
PMA	Maximum allowable pressure	51 bar g @ 37.8°C				
TMA	A Maximum allowable temperature 427°C @ 28 b					
Minimu	ım allowable temperature	-48°C				
РМО	Maximum operating pressure for saturated steam service	42 bar g				
TMO	Maximum operating temperature	400°C @ 34 bar g				
Minimum operating temperature 0°C Note: For lower operating temperatures consult Spirax Sarco.						
	Maximum differential pressure	42 bar				
PMOB Maximum operating backpressure should not exceed 80% of the inlet pressure.						
Minimum inlet pressure for satisfactory operation 0.25 bar g						
Designed for a maximum cold hydraulic test pressure of 76 bar g						



# **Materials**

No.	Part	Material		
1	Body	Steel	ASTM	A350 LF2 Class 1
2	Сар	Stainless	steel	AISI 316L
3	Disc	Stainless	steel	BS 1449 420 S45
4	Strainer screen	Stainless	steel	AISI 316L
5	Strainer cap	Stainless	steel	AISI 316L
6	Strainer cap gasket	Stainless	steel	BS 1449 304 S16
7	Insulating cover (optional extra)	Aluminiun	n	

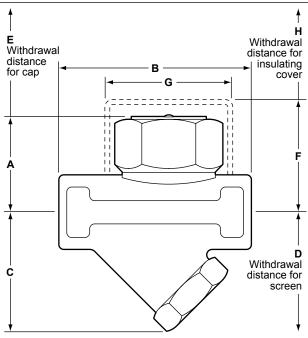
\* Note: Item 7 is shown on the spares illustration overleaf.

# **Capacities** 2 500 2 000 1 000 Condensate kg/h 500 400 300 200 100 1"L0 20 Differential pressure bar (x 100 = kPa)

When sizing the TD42S3 it is important to ensure that the correct model is selected. This will ensure the required operation and maximum life. For mains drainage and tracing applications the LC version should be selected irrespective of pipe size.

Dimensions/weights (approximate) in mm and kg

Size	Α	В	С	D	Е	F	G	Н	Weight
1/2"	41	76	46	71	20	57	57	38	0.80
½" LC	40	76	46	71	20	57	57	38	0.75
3/4"	47	78	47	72	20	63	57	38	1.00
3/4" LC	44	78	47	72	20	57	57	38	1.00
1"	53	92	52	77	25	63	70	38	1.50
1" LC	48	92	52	77	20	60	57	38	1.50



# Safety information, installation and maintenance

For full details see the Installation and Maintenance Instructions (IM-P068-38) supplied with the product.

The TD42S3 should be installed preferably in the horizontal position. However it can also be installed and operate in other orientations

# Disposal:

This product is recyclable. No ecological hazard is anticipated with the disposal of this product providing due care is taken.

How to order Example: 1 off Spirax Sarco ½" TD42S3 thermodynamic steam trap fitted with an insulating cover for outside weather protection (down to ambient -48°C) and having socket weld end connections.

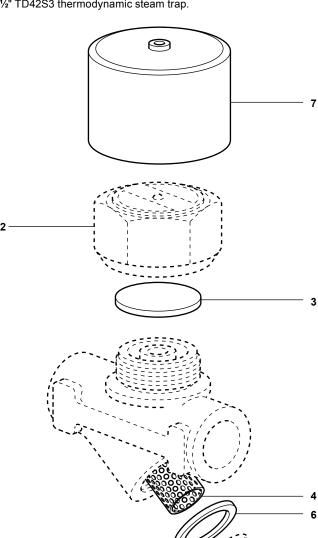
**Spare parts**The spare parts available are shown in solid outline. Parts drawn in broken line are not supplied as spares.

### Available spares

Disc	(packet of 3)	3
Strainer screen and gasket		4, 6
Strainer cap gasket	(packet of 3)	6
Insulating cover		7

## How to order spares

Always order spares by using the description given in the column headed 'Available spares' and state the size and type of trap. **Example:** 1 off Strainer screen and gasket for a Spirax Sarco 1/2" TD42S3 thermodynamic steam trap.



# Recommended tightening torques

Item			or 🙀	N m
2	1⁄2" LC	36 A/F		87 - 97
	3/4" LC	36 A/F		87 - 97
	1" LC	36 A/F		87 - 97
	1/2"	41 A/F		100 - 110
	3/4"	41 A/F		100 - 110
	1"	55 A/F		140 - 160
5	(all sizes)	27 A/F	M24	120 - 135