**TI-P014-04** MI Issue 1

## spirax STAPS

# Wireless Steam Trap Monitoring System for ATEX and IECEx applications

#### Description

The STAPS wireless steam trap monitoring system has been designed to efficiently monitor and evaluate steam trap operation.

It surveys the operation of the steam trap at regular intervals and identifies poor performance that can cause reduced plant efficiency and increased energy consumption. It can diagnose both failed-open steam traps that leak live steam, and those that have failed-closed or are blocked, resulting in waterlogging, leading to plant damage, product spoilage and health and safety concerns.

Using non-intrusive installation technology combined with a 2.4 GHz wireless network, it is an ideal solution for steam trap monitoring. It is suitable for use with all types of steam trap and can be connected to pipework up to 100 mm (4"), via an adjustable clamp.

#### Benefits include:

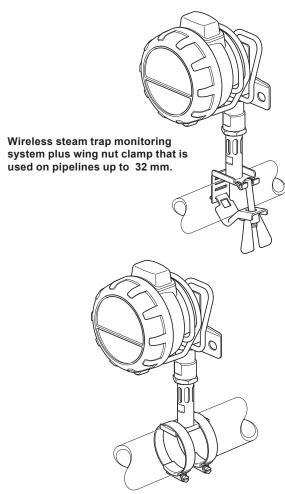
- Continuously monitoring of all steam traps.
- Reduces energy and emissions loss significantly.
- Immediate identification of failure location for quick response / action.
- Ability to validate losses via integrated software.
- Non-intrusive no need to break into the steam line to install.
- A range of clamps to suit pipework ranging up to 100 mm (4").
- No need for height access equipment to check trap operation.
- Typically 3 years battery life.

#### **Certification and Approvals**

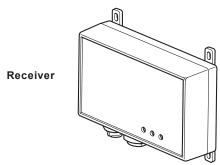
EMC Emissions and immunity:

- EN 61326-2-1: 2006
- EN 61326-2-3: 2006
- Hazardous area approvals for the head only: IECEx certification and ATEX intrinsic safety certification.

Emissions class B and Industrial immunity. Complies with FCC rules CFR 47 (1st October 2011). Safety to IEC/EN 61010-1 2001 (second edition). CSA 22.2



Wireless steam trap monitoring system plus jubilee clamp that is used on pipelines from 40 mm to 100 mm.



Please note that the Receiver/Repeater is only designed for use outside of the hazardous environment.

#### **Associated equipment:**

- Repeater.
- Laptop / PC software.
- Receiver.
- Access to the company's LAN network is preferred, giving improved network coverage.
- For stand alone PC systems, it is recommended that a network switch device is used between the PC and receiver.

#### PC application:

- Allows quick and easy viewing of whole steam trap population.
- Alerts the user to any issues with traps.
- Historical view of data and maintenance on each trap.

#### Sizes and pipe connections

The STAPS wireless monitoring system is suitable for connecting to pipework up to 100 mm (4"), via an adjustable clamp. The head can be directly mounted to the sensor or fitted remotely.

#### **Materials**

Materiais		
Head unit	Head casing	PA12 glass filled
	Sensor housing	Stainless steel 316/304
	Sensor	PZT
	Clamp	Stainless steel 430/304
	Winged nut	Stainless steel 316
	LED enclosure	PA12
	Sensor cable	FEP/PTFE insulation
	Probe	Stainless steel
	Mounting Bracket	Stainless steel 430
	Sensor guide	Stainless steel 304
Receiver/Repeater	Casing	ABS

#### **Technical information**

**Head unit:** Available with post or tethered head mountings.

Integral battery		Lithium Thionyl Chloride			
Maximum altitude 3 000 m (0.7 bar atmospheric)			atmospheric)		
Ambient temperatu	re range	-29 to +59 °C (battery life based poling at 15 minute intervals at an ambient temperature of 20 °C)			
Maximum pipe temperature		315 °C			
Maximum relative h	numidity	95%			
Enclosure rating		IP66			
Output		IEE 802-15 2.4 GHz			
Display		LED			
Operating modes Trap monitor		Trap monitoring u	g unit - end device or repeater/end device		
		Equipment protection level			
	IECEx	Gas	Ex ia IIC T4 Ga		
Certification		Dust	Ex ia IIIC T135 °C Da		
The certification		Tamb	-20 to +59 °C		
and approvals are		Tprocess	-20 to +315 °C		
only valid if the product is installed		For use with SAF	T LS 33600 3.6 V Lithium Thionyl Chloride Battery only.		
using the genuine		Standards used	IEC 60079-0, IEC 60079-11 and IEC 60079-26		
supplied component parts and accessories, including consumable items such as batteries and power leads.		ATEX Intrinsic Sa	afety 🗟		
	European	Gas	II 1 G Ex ia IIC T4 Ga		
		Dust	II 1 D Ex ia IIIC T135 °C Da		
		Tamb	-20 to +59 °C		
		Tprocess	-20 to +315 °C		
		For use with SAF	T LS 33600 3.6 V Lithium Thionyl Chloride Battery only.		
		Standards used	EN 60079-0, EN 60079-11 and EN 60079-26		

#### Receiver / Repeater

Please note that the Receiver/Repeater is only designed for use outside of the hazardous environment.

Power	Mains powered 100 – 250 Vac, 50 – 60 Hz		
Current	ac - 0.5 A 100 Vac		
	dc - 1.5 A 12 V		
	ac - 2 pin IEC 320-C8		
Connector	3 pin UK, US and European mains plug		
	dc - 2 pin IP65 connector		
Maximum altitude	3 000 m (0.7 bar atmospheric)		
Ambient temperature range	-29 to +70 °C		
Maximum relative humidity	95%		
Enclosure rating	IP65 (Excluding external power supply)		
Visual indicators	LED		
Input/Output (I/O)	IEE 802.15 2.4 GHz RJ45 port		
Operating modes	Receiver or repeater		
· · · · · · · · · · · · · · · · · · ·			

### System requirements

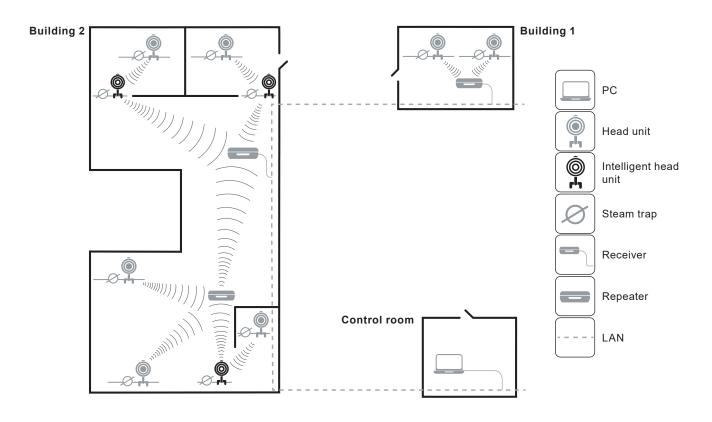
	Windows XP .NET 3.5		
PC	Windows 7 .NET 3.5		
	Network switch or access to company LAN network		

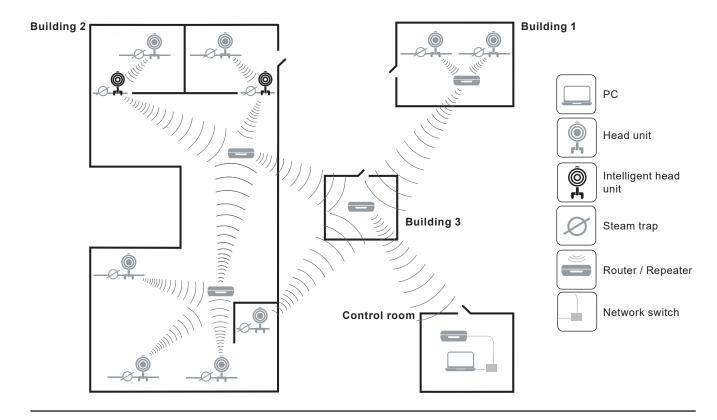
#### How does it work?

A head unit assembly mounted on the pipe upstream of the trap to be monitored 'listens' to the sound signature of the trap in operation. This sound signature is categorised and transmitted via 2.4 GHz wireless network to a central PC. The PC determines the trap condition and calculates any steam loss.

Each STAPS head unit assembly is powered by a long life Lithium battery (typical battery life of over 3 years). It can communicate directly to a receiver that is connected to the PC software via a LAN connection or via another intelligent head or repeater. The PC software can be installed onto a PC on the sites internal network, or onto a standalone local PC.

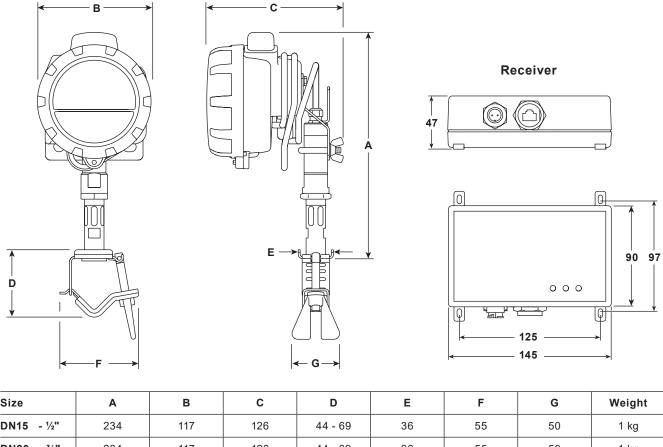
The STAPS head, repeater and receiver create a network and can communicate with each other, passing on the steam trap data to the supervisory PC. The illustration below illustrates a typical network.





#### Dimensions / weights (approximate) in mm and kg

#### Wireless steam trap monitoring system + wing-nut clamp



Size	Α	В	С	D	E	F	G	Weight
DN15 - ½"	234	117	126	44 - 69	36	55	50	1 kg
DN20 - 3/4"	234	117	126	44 - 69	36	55	50	1 kg
DN25 - 1"	234	117	126	44 - 69	36	55	50	1 kg
DN32 - 11/4"	234	117	126	44 - 69	36	55	50	1 kg
DN40 1½"	234	117	126	44 - 69	36	55	50	1 kg
DN50 - 2"	234	117	126		50	30		1 kg
DN65 2½"	234	117	126		50	30		1 kg
DN80 - 3"	234	117	126		50	30		1 kg
DN100 - 4"	234	117	126		50	30		1 kg

**Safety information, installation and maintenance**For full details see the Installation and Maintenance Instructions (IM-P014-03) supplied with the product.

#### Disposal:

- The Lithium Thionyl Chloride battery must be disposed of in line with local legislation. It must be remembered that battery hazards remain even when the cells are discharged.
- The Piezo sensor should be disposed of in line with local lead disposal guidelines.

No other ecological hazard is anticipated with the disposal of this product. It should be disposed of within the local recycling procedures.

#### How to order

Contact your local Spirax Sarco representative to arrange a site survey and installations.

#### **Spare parts**

Only the parts listed below are available for the STAPS system. No other parts are supplied as spares.

#### Available spares

Available spares		
Battery (SAFT LS 3360	1	
'O' ring spares kit	2	
Head mounting bracket	8, 9, 10 and 19	
Ethernet cable spares k	15*	
Clamp, 'T' bolt and wing	5, 6 and 7	
	(UK) spares kit	11* and 14*
Power supply	(US) spares kit	12* and 14*
	(EU) spares kit	13* and 14*
Front cover spares kit		3 and 4
Spare receiver mounting	16*, 17* and 18*	

\* Shown on next page

#### How to order spares

Always order spare parts by using the description given in the column headed 'Available spares' and state the size and unit nomenclature that they are intended for.

#### **Example:**

1 off Battery spares kit (SAFT LS 33600 3.6 V battery) and

1 off Wall mounting spares kit

These spares are for a DN15 STAPS wireless steam trap monitoring system.

