

TI-P046-01 CTLS Issue 20

SA121, SA122, SA128 and SA1219 Self-acting Temperature Control Systems

Description

A range of self-powered control systems that incorporate sensor, actuator, set point adjustment/indicator for use with the following valve types:-

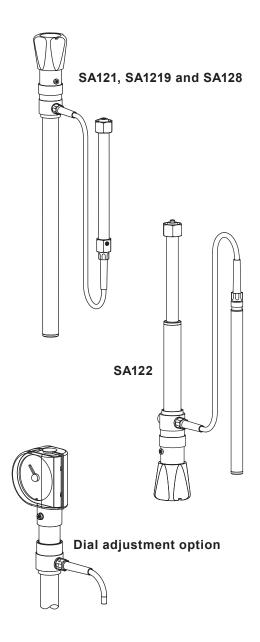
2-port	KA, KB, KC, KX, KY, SB, SBRA, BX and BXRA, BM, BMRA, BMF, BMFRA, NS and NSRA
3-port	TW

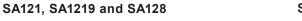
Available types

Set point adjustment at sensor				
	For use on	2-port valves	DN15 to DN80	(½" to 3")
SA121		3-port valves	DN20 to DN50	(¾" to 2")
SA1219	For use on	3-port valves	DN80 and DN100	(3" to 4")
SA128	For use on	2-port valves	DN15 to DN25	(½" to 1")
		3-port valves	DN20 and DN25	(¾" to 1")
Set point adjustment at valve				
SA122	For use on	2-port valves	DN15 to DN25	(½" to 1")
		3-port valves	DN20 and DN25	(¾" to 1")

Optional extras

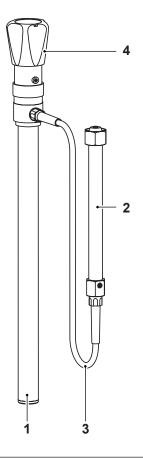
Direct immersion			
Indirect immersion de copper and stainless steel.			
Duct adaptor Duct mounting			
Dial type set point adjuster			
SA122TP incorporate an internal pocket to accept a Pt100 sensor			

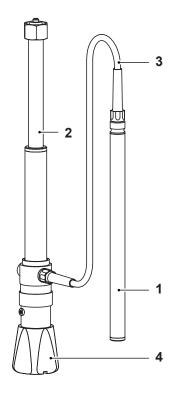


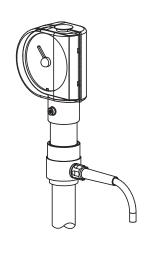




Dial adjustment option







No.Part		Material			
1	Sensor	Brass	Brass		
2	Actuator	Brass			
3	Capillary tube	Copper with PVC coated armoured covering	Copper with PVC coated armoured covering		
4	Adjustment head	Polypropylene			
5 '	Union kit	Brass			
6	Mounting bracket	Steel			
7	Clip	Polypropylene			
8 '	Adaptor plate (Duct fixing adaptor)	Steel			
_	! De sheet	Copper	BS 2871 C106		
9	Pocket	Stainless steel	BS 3605 CFS 316S 18		
10	Liquid fill Kerosene				

^{*} Items 5, 8 and 9 are shown on page 4

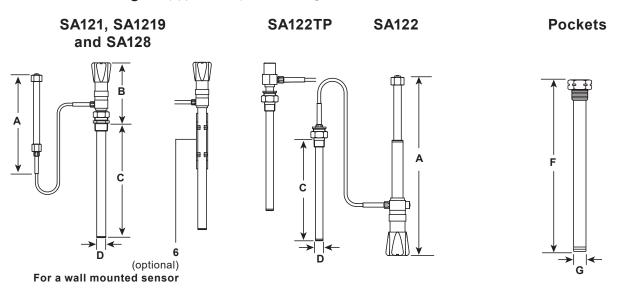
Temperature ranges

	Range 1	-15 °C to 50 °C	(5 °F to 122 °F)
SA121 and SA1219	Range 2	40 °C to 105 °C	(104 °F to 221 °F)
	Range 3	95 °C to 160 °C	(203 °F to 320 °F)
Over temperature protection		55 °C (131 °F) over set value to 1	90 °C (374 °F) maximum
0.4400	Range 1	-20 °C to 120 °C	(-4 °F to 248 °F)
SA122	Range 2	40 °C to 170 °C	(104 °F to 338 °F)
Over temperature protection		55 °	C (131 °F) over set value
0.4400	Range 1	-20 °C to 110 °C	(-4 °F to 230 °F)
SA128	Range 2	40 °C to 170 °C	(104 °F to 338 °F)
Over temperature protection		55 °C (131 °F) over set value to 1	90 °C (374 °F) maximum
Note: Ambient design town and the	Minimum	-35 °C	(-31 °F)
Note - Ambient design temperature	Maximum	+50 °C	(122 °F)

Capillary tube

Standard length 2 m, 4 m, 8 m and maximum special length is 16m. (6.6 ft, 13.1 ft, 26.2 ft and 52.5 ft)

Dimensions/weights (approximate) in mm and kg




Co			rol system		Metal pockets		Weight
Model	A	В	С	D	E	F	excluding pocket
SA121	252 (9.9)		310	25	333 (13.1)	28 (1.1)	2.0 (4.4)
SA1219	350 (13.8)		(12.2)	(1.0)			2.3 (5.1)
SA122	441	185 (7.3)	240 (9.4)	17	271	20	1.8 (4.0)
SA122TP	(17.4)		255 (10)	(0.7)	(10.7)	(0.8)	2.0 (4.4)
SA128	252 (9.9)		178 (7)	25 (1.0)	196 (7.7)	28 (1.1)	1.8 (4.0)

Union kit (for sensor immersion without pocket)

Includes gland nut, compression ring and union nipple.

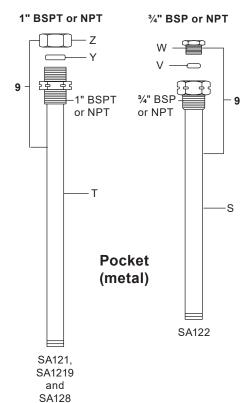
SA121, SA1219 and SA128	Items Z, Y and X
SA122	Items W, V and U



Pockets (for indirect immersion)

Includes pocket, gland nut and compression ring.

	'	J
SA121, SA1219 and SA128		Items T, Z and Y
SA122		Items S, W and V.
Available materials		Copper and stainless steel



Long pockets (SA122 only)

To special order only.

Available materials

Having a minimum length 0.5 m (1.6 ft), maximum length to order. Includes pocket, bracket and rubber bung

SA122	Items S, V, W and T, Z,

Copper and stainless steel

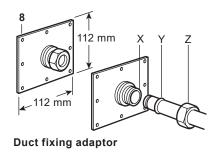
Wall mounting bracket (Item 6)

|--|

Duct fixing adaptor (for air sensing within ducts)

Includes adaptor plate, union nipple, compression ring and gland nut.

SA121, SA1219 and SA128	Items 8, X, Y and Z
SA122	Not available



Safety information, installation and maintenance

For full details see the Installation and Maintenance Instructions supplied with the product.

How to order

Example: 1 - Spirax Sarco SA121 temperature control system, having temperature range 2, 2 m (6.6 ft) capillary and stainless steel pocket.