TI-P693-19 EMM Issue 1



# **CP40 Conductivity Probe**

## **Description**

The Spirax Sarco CP40 conductivity probe is used in conjunction with a controller to measure the conductivity (or TDS) of water, usually in a steam boiler for the purpose of monitoring and controlling blowdown.

The probe may be installed in a Spirax Sarco probe elbow, a screwed flange, or directly in a boiler connection. The CP40 is supplied in four nominal tip lengths, and is cut to the exact length required prior to installation.

A DIN 43650 cable socket with Pg 11 cable gland is supplied with the unit.

#### Principal features:

- Conductivity probe for use with blowdown controllers.
- Suitable for use in steam boilers up to 32 bar g, 239 °C.
- All wetted parts in austenitic stainless steel/PTFE.
- Easily cut to length.

#### Caution:

The probe is not suitable for outside installation without additional environmental protection.

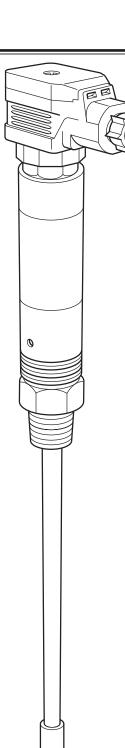
## Available tip lengths mm (inches)

300 (11.8), 500 (19.7), 1000 (39.4) and 1500 (59).

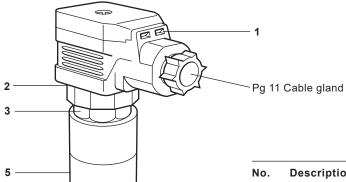
## Pressure/temperature limits

	PN40
32 bar g	(464 psi g)
239 °C	(462 °F)
70 °C	(158 °F)
60 bar g	(870 psi g)
	239 °C 70 °C

Minimum distance from boiler tubes	20 mm	(3/4")
Minimum immersion depth (Vertically installed probes)	100 mm	(4")
Maximum cable length (probe to controller)	See controller IMI	
Minimum conductivity	10 μS/cm	or 5 ppm
Degree of protection		IP54



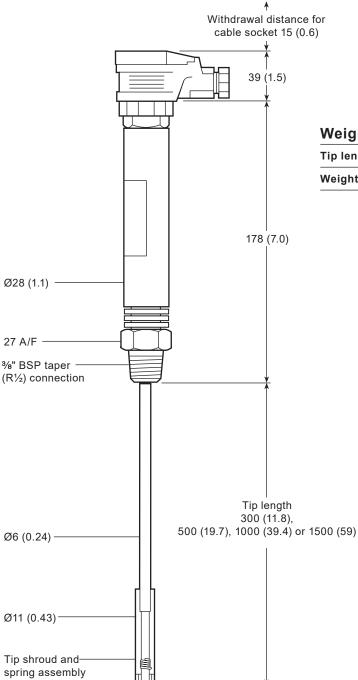
# **Materials**



3 ———	
5 ———	
4 ———	
6 ———	
7 ———	

No.	Description	Material	
1	Cable socket	Polyamide, glass filled	
2	Flat gasket	Silicone rubber	
3	Probe connector	Polyamide, glass filled	
4	Cover assembly	Austenitic stainless steel	
5	Name-plate	Polycarbonate	
6	Body	Austenitic stainless steel	Type 316Ti W/S No. 1.4571
7	Probe tip	Austenitic stainless steel	ASTM A276 316L
8	Probe tip sleeving	PTFE	
9	Tip shroud	PTFE	
10	Spring (not shown)	Austenitic stainless steel	BS 2056 316 S42

# Dimensions (approximate) in millimetres (inches)



Weights (approximate) in kg (lb)

Tip length	300 mm	500 mm	1 000 mm	1 500 mm
Weight	0.49 (1.08)	0.58 (1.28)	0.71 (1.55)	0.85 (1.86)

#### Safety information, installation and maintenance

This document does not contain sufficient information to install the product safely. See the Installation and Maintenance Instructions provided with each unit.

#### Installation note:

Probes with tip lengths up to 500 mm can be installed vertically or horizontally. Longer probes must be installed vertically.

The probe must be installed in a position where it can sense the conductivity of the boiler water, away from the feedwater inlet if possible.

Install the probe in a %" BSP female connection.

Note: Do not install the probe outdoors without additional weather protection.

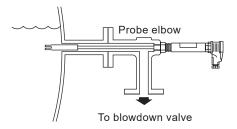
#### Maintenance note:

No special maintenance is required.

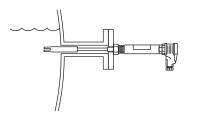
Boiler water level controls do, however, require periodic testing and inspection, which is described in separate literature.

Typical installation on a probe elbow, ideally on the horizontal centre line of the boiler.

A maximum tip length of 500 mm must be adhered to on horizontal applications.



Typical horizontal installation on a boiler standpipe (screwed or flanged).



## How to specify

Conductivity probes shall be Spirax Sarco type CP40 with a PTFE probe and stainless steel tip and body. They shall have a DIN 43650 cable socket with a Pg 11 cable gland.

#### How to order

Example: 1 off Spirax Sarco CP40 conductivity probe with a %" BSP taper connection and a tip length of 500 mm.

### Spare parts

The spare parts available are detailed below. No other parts are supplied as spares.

#### Available spares

Tip shroud and spring assembly

Stock No. 4031282

#### How to order spares

Always order spares by using the description given in the column headed 'Available spares' and state which product they are for. **Example:** 1 off Tip shroud and spring assembly for a Spirax Sarco CP40 conductivity probe.