TVA Target Variable Area Flowmeter

for saturated and superheated steam





FLOWMETER

First for Steam Solutions

EXPERTISE | SOLUTIONS | SUSTAINABILITY





Accurate and reliable measurement of your entire steam flow

Unlike alternative technologies, the TVA Flowmeter allows you to measure the complete flow range. Capturing all steam used within your maximum and minimum flowrate, allowing accurate and comprehensive steam energy management.

Measures your entire steam flow range

- 50:1 turndown at best practice steam velocities

Highly accurate - measurement helps to identify energy saving and waste reduction opportunities.

Easy integration and installation - within host control system and existing pipework

Long operating life - well proven and highly robust design gives excellent reliability

Low cost of ownership - with quick installation combined with excellent reliability.



Accurate measurement of your entire steam usage

The TVA Flowmeter meets the challenges of metering your entire steam flow range

Steam applications often have widely fluctuating loads due to seasonal or process variations. Accurately measuring steam under these conditions presents two distinct challenges.

Challenge 1: Measuring your minimum and maximum flowrates (turndown) to give greater accuracy and coverage of your steam usage.

Solution: 50:1 turndown metering capability

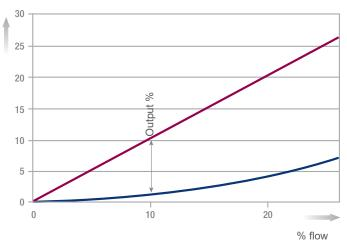
For many technologies their low flow measuring capability is a problem due to the drop off in signal, consequently steam can be consumed but not measured.

The TVA outperforms these devices, generating a large output signal and measuring steam flow where other technologies cannot. The TVA has the ability to measure the minimum flow and has almost three times the range of its nearest competitor.

As shown in the graph, at low flows a typical DP meter suffers form a drop off in accuracy due to the square rate relationship between differential pressure and flow rate.

Thanks to the variable area design, the TVA has a linear relationship between output signal and flow rate, which results in accuracy being maintained at lower flow rates.

TVA output compared to a typical differential pressure device



Typical DP type meter

Challenge 2: Compensating for fluctuations in steam density.

Steam density alters with pressure changes caused by varying process loads. This can significantly affect the accuracy of the measured flow results.

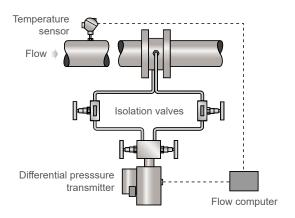
Solution: In-built automatic in-line density compensation.

The TVA Flowmeter has in-built density compensation which allows for fluctuations in steam pressure, maintaining accurate metering throughout the process range.

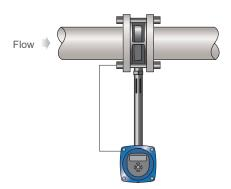
There is no need to bolt-on costly additional ancillary equipment or make extra installations in the pipework. The integrated electronics of the TVA provide a single point of pipe entry, making installation easy, fast and low cost.



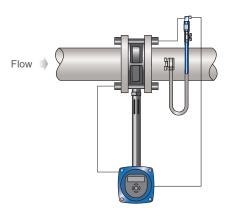
Traditional steam flowmetering installation



Integrated TVA Flowmetering System for saturated steam measurement; simple, easy and quick to install



Integrated TVA Flowmetering System with pressure sensor for superheat steam



The TVA can also measure the flowrate of superheated steam by fitting the required additional ancillary equipment. For more information about upgrading for TVA superheat contact us now.

Did you know?

To provide accurate measurement and performance the profile of the flow-stream should be undisturbed as it enters and leaves the flowmeter. This is done by installing a minimum length of straight pipe upstream and downstream, the precise length of which depends on the technology employed.

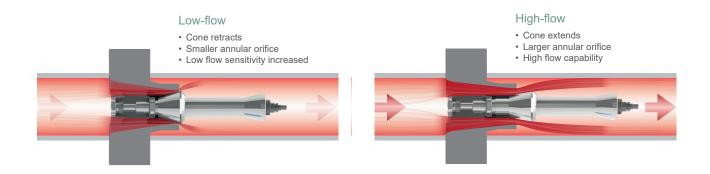
Innovative robust design

Highly reliable Innovative design gives increased reliability and reduces cost of ownership.

Designed for steam by steam experts

The innovative moving cone design not only provides exceptional flow range capability, it also reshapes the flow profile to allow installation within short pipe runs.

Its large surface area also disperses the high impact energy of wet steam, making it very resistant to erosion and reliable in the long-term. Once calibrated the TVA rarely needs adjusting.



Easy, low cost installation and commissioning

Access pipework previously unsuitable for flowmeters.

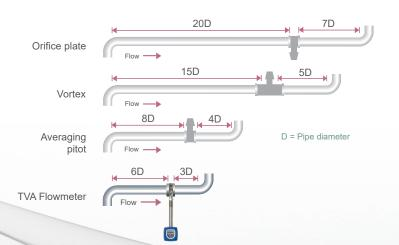
The central cone design enables the TVA to flatten the flow profile within just 6 diameters upstream to create accurate metering within previously unsuitable pipe line areas.

- Install in existing pipe network no need to carry out expensive pipe line changes
- · Installation and commissioning are made easy with a choice of outputs and intuitive menu driven LCD display / keypad.

The integrated electronics of the TVA provide a single point of pipe entry, making installation easier, faster and lower cost.

Comparision of pipe requirements for different flow technologies on saturated steam

The TVA requires only six pipe diametres of straight pipe upstream and three downsteam, making it an ideal choice for installation in confined spaces.



Did you know?

Turndown or Rangeability =

Maximum Flow ÷ Minimum Flow

You could be missing large amounts of your steam usage simply due to insufficient turndown of your current flowmetering solution.

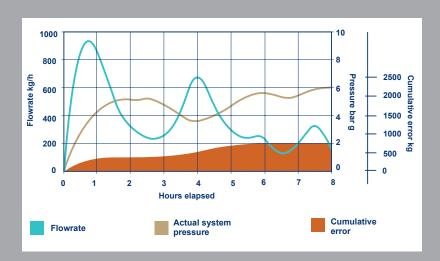
You can't manage what you can't measure

The technical section...

Turndown:	50:1
Fluid:	Saturated and superheated steam
Sizes:	DN50, DN80 and DN100
Accuracy:	± 2% measured value from 10% to 100% maximum flowrate ±0.2% FSD, from 2% to 10% maximum flowrate
Maximum steam operating conditions:	Horizontal 32 bar g @ 239°C Vertical 7 bar g @ 170°C
NOTE: See the Technical Information sheet TI-P192-01 for further information	

The importance of density compensation

Steam density alters with pressure changes caused by varying process loads. An uncompensated volumetric steam flowmeter calibrated to operate at 5.0 bar g will over-read by 14.4% when used at 4.2 bar g. See example below.



In the example above, a simple non-compensated flowmeter is set for 5 bar g. The actual pressure in the system varies through the day and unless this is allowed for, by the end of the day, very significant errors can arise. This can be avoided with a density compensating meter, such as the TVA.

ISO 17025 Accredited

n our rig to U F

Every TVA Flowmeter is calibrated on our internationally accredited calibration rig to guarantee accuracy.

UKAS accredited calibration laboratory 0714

UKAS CALIBRATION

Turndown ratio comparison of flow

technologies on saturated steam

flowrates (turndown)

IVA

50:1

Vorte

15:1

Dilat tubaa

s 7:1 steam fl velocity

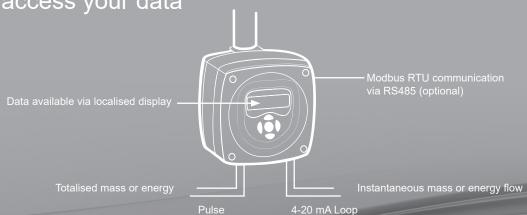
е

4:1

TFA

10:1

How to access your data



spiraxsarco.com



Operating Companies

EMEA

Belgium Netherlands Czech Republic Poland Denmark Portugal Finland Russia * France South Africa Germany Spain Sweden Ireland * Italy Switzerland Middle East Turkey *UK Norway

Americas

* Argentina Chile
* Brazil Mexico
Canada *USA

Asia Pacific

Australia New Zealand

* China Philippines
India Singapore
Indonesia South Korea
Japan Taiwan
Malaysia Thailand

* Manufacturing sites

Sales Offices

EMEA

Austria Egypt Hungary Jordan Kenya Romania Slovak Republic Ukraine

Americas

Columbia

Asia Pacific

Hong Kong Kazakhstan Vietnam

Distributors

EMEA

Algeria Ivory Coast Oman Bahrain Kuwait Qatar Saudi Arabia Bulgaria Latvia Cameroon Lebanon Slovenia Croatia Lithuania Sudan Cyprus Madagasca Syria Malawi Ethiopia Tanzania Malta Uganda Ghana Mauritius Zambia 7imbabwe Greece Morocco Namibia Iceland Israel Nigeria

Americas

Bolivia Honduras Paraguay

Costa Rica Jamaica Peru

Dominican Republic Netherland Antilles Trinidad and Tobago

Ecuador Nicaragua Uruguay

El Salvador Pakistan

Panama

Asia Pacific

Guatemala

Bangladesh Fiji Cambodia Myanmar















Spirax-Sarco Limited, Charlton House, Cheltenham, Gloucestershire, GL53 8ER, UK T +44 (0)1242 521361 F +44 (0)1242 573342

E enquiries@uk.spiraxsarco.com